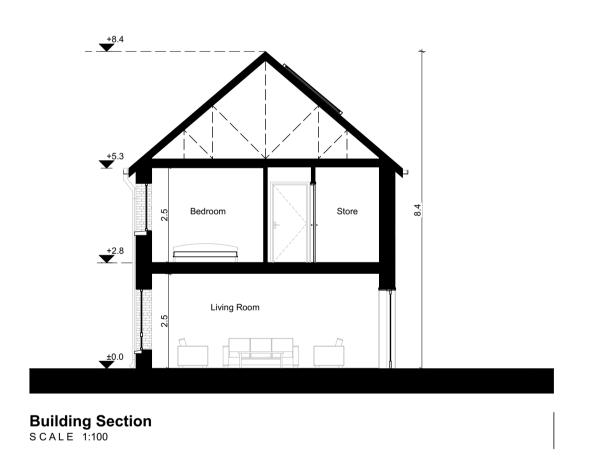


Second Floor Plan





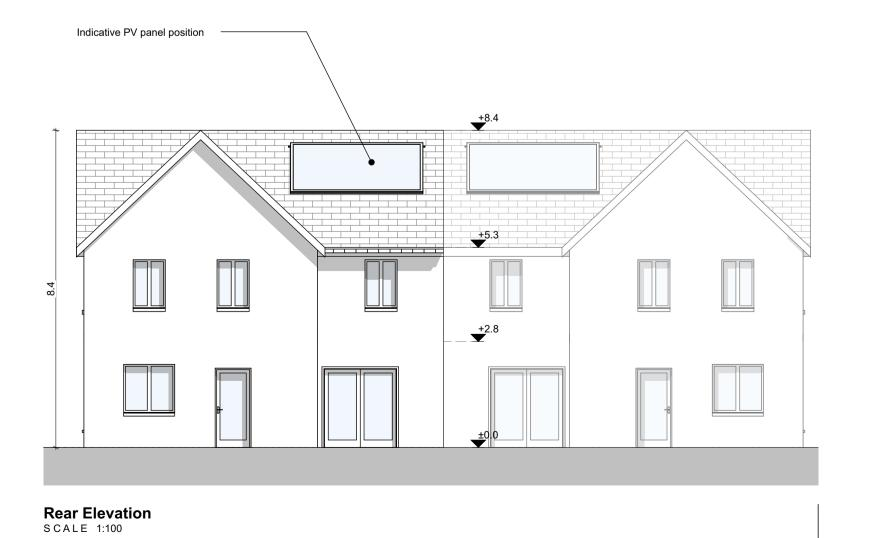
House Type - HC1 - Gross Internal Area					
Area Type Proposed A		DoHPCLG Area Min.			
0 15	00. 2				
Ground Floor	62m ²				
First Floor	62 m ²				
Grand Total	124.0 m ²	92.0 m ²			

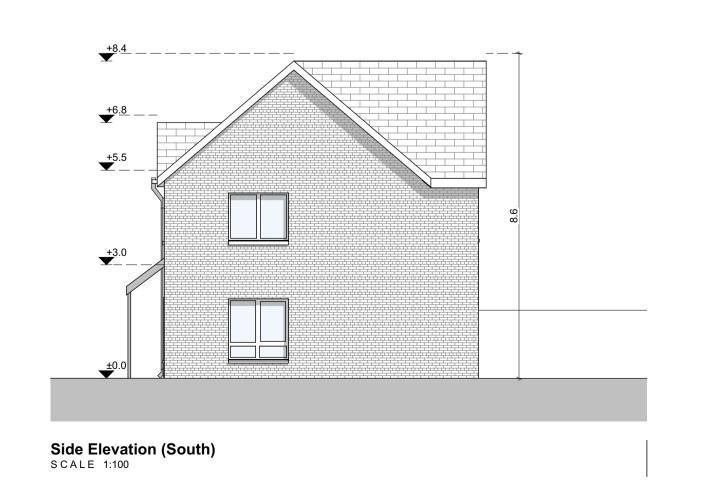
House Type - HC1 - Space Provision & Room Sizes					
Area Type	DoHPCLG Area Min.				
Aggregate Bedroom Area	33.7 m^2	32.0 m ²			
Aggregate Living Area	44.6 m ²	34.0 m ²			
Main Living Area	22.4 m ²	13.0 m ²			

House Type - HC1 - Storage Provision					
Area Type Proposed Area DoHPCLG Area					
Storage	10.2 m ²	5.0 m ²			

Refer to Site Plan for:
- Finished floor levels to survey datum
- Orientation
- Handing of type for each unit

Unit Number: 41, 63, 81





Notes

Do not scale from this drawing.
Use figured dimensions only.

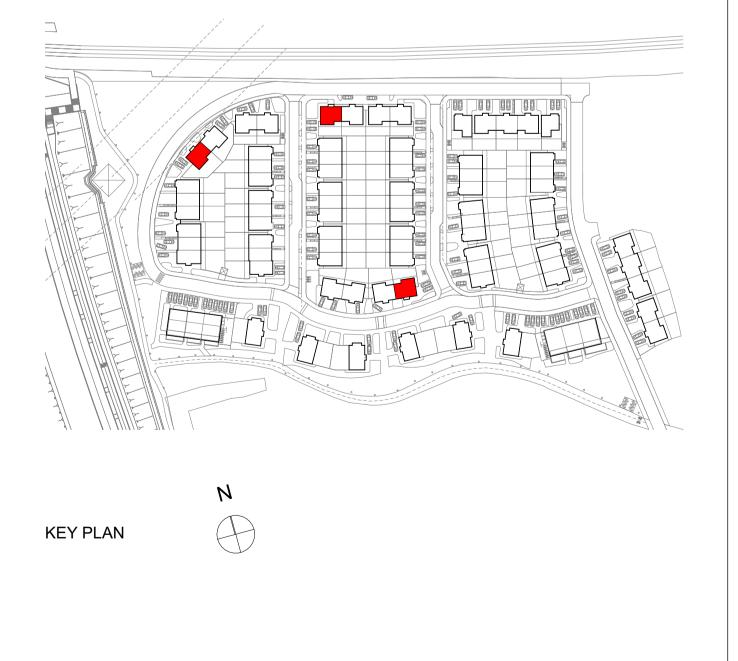
All errors and omissions to be reported to the Architect.

This drawing is to be read in conjunction with relevant consultant's drawings. All dimensions are in millimetres and all levels are in meters to match Datums unless otherwise noted.

This drawing is for planning purposes only and not for construction.

This drawing or design may not be reproduced without permission.

NOTES ON FINISHES:	
ROOF:	TO BE FINISHED IN SLATE OR CONCRETE ROOF TILES IN SELECTED COLOUR OR SIMILAR APPROVED
WALLS:	SELECTED CLAY BRICKWORK WHERE INDICATED OTHERWISE SELECTED SELF-COLOURED RENDER
JOINERY:	ALL WINDOWS AND DOORS, FRAMES AND LEAFS TO BE ALUMINIUM POWDER COATED TO APPROVED COLOUR OR UPVC OR PAINTED TIMBER TO APPROVED COLOUR. OBSCURE GLAZING WHERE INDICATED TO SENSITIVE
WINDOWS.	
RAINWATER GOODS:	GUTTERS, DOWNPIPES AND FIXINGS TO BE uPVC OR ALUMINIUM POWDER COATED TO SELECTED COLOUR TO MATCH ROOF SLATES.
PV PANELS:	INDICATIVE PV PANEL POSITION, FINAL PV PANEL POSITION DEPENDS ON HOUSE ORIENTATION. THE PV PANELS INDICATED ARE A PROVISIONAL OPTION TO SATISFY RENEWABLE ENERGY REQUIREMENTS OF BUILDING REGULATIONS PART L. PV PANELS MAY BE OMITTED IN FAVOUR OF ALTERNATIVE RENEWABLE ENERGY OPTIONS.



RIAI	Planning Application	DELPHI ARCHITEC	TURE	C + PLANNING
DELPHI ARCHITECTS + PI	LANNERS I 13 SEAPOINT BUILDING, 44/45 CLONTARF ROAD, CLONTARF, DUBLIN 3 I PH: 01 2		www.delphil	build.com
Layout ID: HT09-		Scale:	1:100, 1:0.87	
Layout ib. 11103-			Job No:	D1408-04
Project: Barnhill		Series:	Planning	
		Date:	07/07/2022	
Drawing Name: House Type H-C1 Plans, Section, Elevations		Status:	Planning	

I
HIS DRAWING TO BE READ IN CONJUNCTION WITH RELEVANT CONSULTANTS DRAWINGS - NOTIFY ARCHITECTS OF ANY DISCREPANCIES - CHECK DIMENSIONS ON-SITE - USE FIGURE DIMENSIONS ONLY - COPYRIGHT RESERVED FOR DAVEY & SMITH ARCHITECTS LTD.